



### **Fiscal Reporting**



Israel-United States Binational Industrial Research and Development Foundation

www.birdf.com



- Structure and content of fiscal reports
- Documentation required for fiscal audit
- Variation from budget
- Commercialization reports



### **Structure of Fiscal Report**

- 1. Standard Cover Page
- 2. Direct labor
- 3. Equipment
- 4. Materials & supplies
- 5. Travel foreign and domestic
- 6. Subcontracts
- 7. Consultants
- 8. Other Expenses
- 9. General & Administration overhead
- 10. Total Expenditures







#### Fiscal Report - Standard Cover Page

(separate report required for each co.)

BIRD REF. NO.:

TO: ISRAEL-U.S. BINATIONAL INDUSTRIAL RESEARCH AND DEVELOPMENT FOUNDATION

PROJECT 1	ITLE:
-----------	-------

TYPE OF REPORT: (Interim; Final)	
REPORTING SEGMENT COVERED (dd/mm/yy):	From: To:
PROJECT START DATE (dd/mm/yy):	Number of months in segment:



### **Cover Page (cont.)**


EXPENDITURE:	\$ U.S. CUMULATIVE <u>ACTUAL</u>	\$ U.S. TOTAL APP BUDGET (per Ani	Actual, as % of Budget
Direct Labor Overhead @ 25%			
Tot. Direct Labor			 
Equipment (Purchased &	Leased)		 
Materials & Supplies			 
Travel: Foreign Domestic			 -
Subcontracts			 -
Consultants			 -
Other Expenses			 
Total Expenditures G&A @ 5%			 
Total Company Expenditu			 -
Budget for Current Repor Estimated Budget for Nex	rting Segment xt Reporting Segment (if relevan	it)	
Updated Estimate of Tota	al Budget (as shown in Proposal	0	



## **Cover Page (cont.)**

We confirm that this report is prepared from separate accounting records maintained for recording the entire project expenditures. The Project Manager's signature is his/her confirmation that all the listed items and expenditures were made by the company within the framework of the project .

#### Printed name and signature:



6





PROJECT NO.:		For the reporting period from: Number of months in segment:		Through:					
I. DIRECT LABOR	Т	HIS REPORTING SE							
Name of Employee	Profession	No.of months during which time was spent on Project	% Time * on Project	Gross Salary during Months Worked	Social Benefits during Months Worked	Total Charged to Project	Total Previously Reported	Cumulative Total to date	Approved Contract Budget
			%	\$	\$	\$	\$	\$	\$
						-		-	
						-		-	
						-		-	
						-		-	
						-		-	
						-		-	
						-		-	
						-		-	
						-		-	
			Total Expe	enditure	\$	-	-	-	-
			25% Overh	nead	\$	-	-	-	-
			τοται		\$		_	_	I _

\* % time on project within number of months during which time was spent on project







- 1. Project No.
  - name or number identifying project in company's records
- 2. Reporting segment
- 3. Employees
  - identify by name
  - NOT to be included corporate executives, secretarial staff, legal staff, administrative staff or staff engaged in selling activities; such expenses are included in the overhead allowance
- 4. Number of months
  - number of months during which employee worked on project during the reporting segment



# **Direct Labor (cont.)**

- 5. Percentage time
  - time on project during period (in item 4 above)
  - based on a project time monitoring system
  - actual hours / total hours (incl. vacation and sick leave)
- 6. Gross salary
  - from payroll and relative to time worked
- 7. Social benefits
  - company's contribution
  - payroll taxes, pension etc. (incl. vacation accrued)
- 8. Maximum annual salary (incl. social benefits)
  - ◆ Israel \$125,000 ◆ U.S.A. \$175,000
  - (Applicable to projects approved on June 2021 on)





Description of Equipment	Date of Purchase	Purchase Price	Percentage used on Project	No. of months used on Project During Segment	Total Charged to Project	Total Previously Reported	Cumulative Total to Date	Approved Contract Budget
	dd/mm/yy	\$	%		\$	\$	\$	\$
					-		-	
					-		-	
					-		-	
					-		-	
					-		-	
					-		-	
					-		-	
					-		-	
					-		-	
(*) The annual depreciation rate for all equipment types is 33.3%			TOTAL	\$	-	-	-	-

#### IIb. LEASED EQUIPMENT

Leased Equipment Description	Monthly Lease Cost	No. of Units	Percentage used on Project	No. of months used on Project During Segment	I Otal	Total Previously Reported	Cumulative Total to date	Approved Contract Budget
	\$/unit/mo		%		\$	\$	\$	\$
					-		-	
							-	
			TOTAL	\$	-	-	-	-



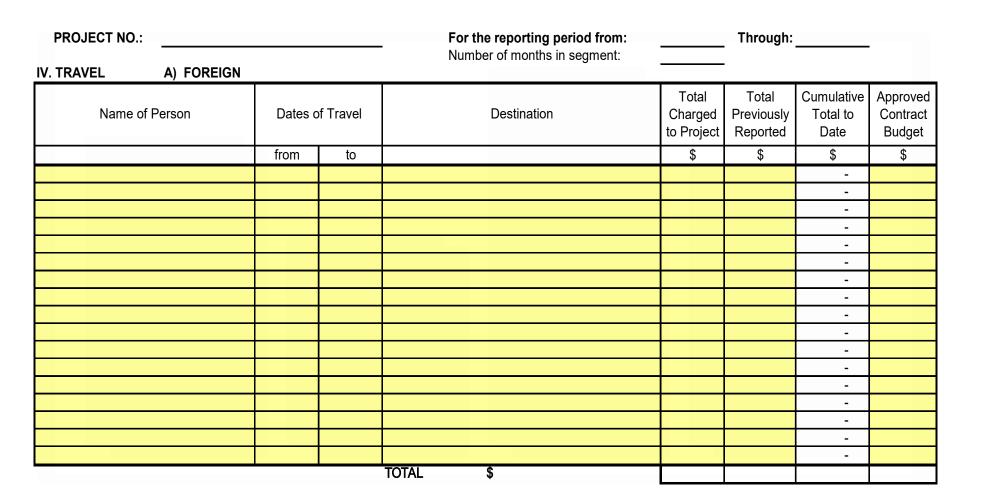




- 1. Recognize
  - depreciation or leasing costs
- 2. Itemize in report each item should be specified in budget
  - date of purchase or commencement of lease
  - purchase price
  - percentage used on project
  - months used on project during segment
  - depreciation rate %
- 3. Documentation
  - proof related to project (invoice, purchase order, etc.)
  - signed authorization by project manager
  - proof of payment
  - all documentation must be available for auditing



#### **Travel (foreign & domestic)**



12



Information & documentation required:

- name of employee making the trip
- dates of travel & destination
- description of purpose of trip
- expenses generally accepted
  - air tickets economy or business class
  - hotels
  - car rental & other transport costs
  - daily allowance for meals
  - communication
- all documentation must be available for auditing



#### **Other Budget Items - Materials**

#### III. EXPENDABLE MATERIALS AND SUPPLIES

Description of Sub-categories		Total Charged to Project	Total Previously Reported	Cumulative Total to date	Approved Contract Budget
		\$	\$	\$	\$
				-	
				-	
				-	
				-	
				-	
				-	
				-	
				-	
	TOTAL	\$ •	-	-	-



V.

#### **Other Budget Items - Subcontractors**

PROJECT NO.:	<b>For the reporting period from:</b> Number of months in segment:		Through:	_	
. SUBCONTRACTS					
Name of Subcontractor	Service performed	Total Charged to Project	Total Previously Reported	Cumulative Total to Date	Approved Contract Budget
		\$	\$	\$	\$
				-	
				-	
				-	
				-	
		_		-	
		_		-	
		_		-	
				-	
				-	
				-	
				-	
				-	
				-	
				-	
				-	
				_	
	TOTAL \$	-	-	-	-
	• • • • •				



- 1. Itemize each expense in accordance to specified item in budget
- 2. Documentation required
  - proof related to project (invoice, purchase order, etc)
  - signed authorization by project manager
  - proof of payment
  - Subcontractors / Consultants need agreements
  - all documentation must be available for auditing





### **Other Budget Items**



#### 3. Other expenses

- Items such as exhibitions, regulatory activities, standards certifications, field trials, patent registration, market surveys or other development related expenses, not covered by any of the previous expense categories
- Patent registration costs <u>only</u> (no patent consultants fees) are allowable at up to \$20,000 per patent, subject to a maximum of \$25,000 per registration in two continents, with a maximum of two patents (\$40,000 or \$50,000) per project



- Allowed up to 15% variation in any budget item
- For variation greater than 15% or when no budget item:
  - can recognize against underspending on other items
  - Submit written request for budget revision by one company
  - Explain the requested changes
  - submit new budget giving effect to the requested changes
- For changes that result in a different allocation of tasks between companies
  - same procedure as above with request from both companies

# Requests for budget modification should be submitted at least 3 months prior to Termination of Project



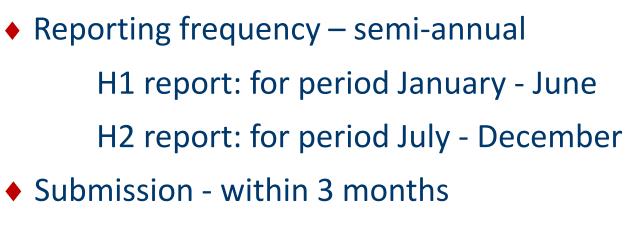




#### Allowances when No Budget Revision was requested

	<b>Original</b>	<u>Actual</u>	<b>Recognizable</b>
	<b>Budget</b>	<b>Expenses</b>	
Direct Labor (incl. 25% Overhead)	500,000	450,000	450,000
Materials	100,000	80,000	80,000
Foreign Travel	10,000	20,000	11,500
Subcontractors	50,000	70,000	57,500
Consultants		<u>45,000</u>	
	660,000	665,000	599,000
G&A – 5%	<u>33,000</u>	33,250	29,950
TOTAL	<u>693,000</u>	<u>698,250</u>	<u>628,950</u>





Based on income





#### With best wishes from the BIRD Foundation for a

#### **Successful Outcome**

of the joint project